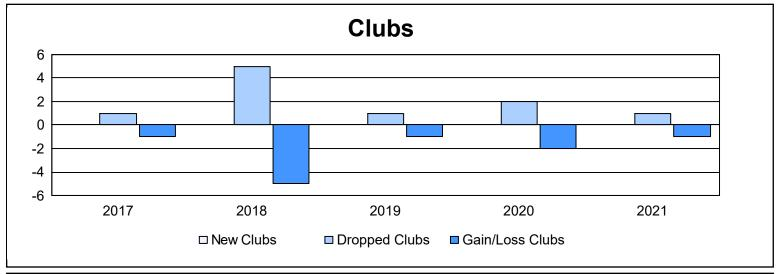
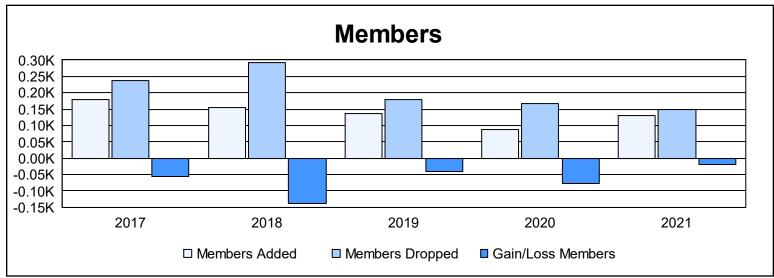
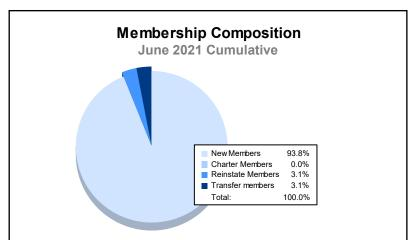
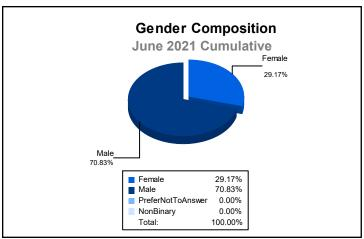
District 17 N As of June 2021 Cumulative

Year	New Clubs	Dropped Clubs	Gain/ Loss Clubs	New Members	Charter Members	Reinstate Members	Transfer Members	Total Member Added	Total Members Dropped	Gain/ Loss Members
2016-2017	0	1	-1	155	0	14	10	179	236	-57
2017-2018	0	5	-5	143	0	5	6	154	293	-139
2018-2019	0	1	-1	121	2	9	6	138	180	-42
2019-2020	0	2	-2	79	0	3	7	89	167	-78
2020-2021	0	1	-1	122	0	4	4	130	149	-19
Average	0	2	-2	124	0	7	7	138	205	-67









MBR0065 Page 2 of 2 5/10/2022 2:55:50AM